QUATRA RED

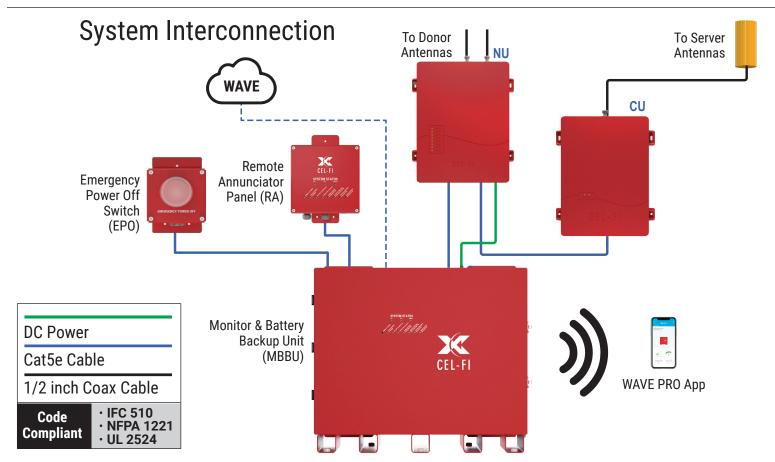
FirstNet / LMR

ERRCS Solution



Cel-Fi QUATRA RED is Cel-Fi's advanced in-building technology built into an ERRCS Public Safety Solution.

It is designed to provide consistent coverage in the most challenging building structures and to guarantee full compliance with the most current fire codes. Reliable communication is essential in critical circumstances, it can be a matter of life or death.





CLASS A: F42-67ENU CLASS B: F42-67ENUB

Network Unit (NU):

Supports 700/800 LMR + First-Net bands 14, 12, 4 and 2. Up to six CUs can be attached to a single NU. Dedicated donor ports for LMR and LTE. Class A and Class B versions available.



CLASS A: F41-8XCU CLASS B: F41-8XCUB

Coverage Unit (CU):

1 watt output power for each LMR band. Class A device with 56 channels and Class B unit with 28 bandwitdh variable filters for both 700 & 800 bands. PoE ready. N type port to distribute RF signals.

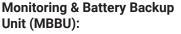


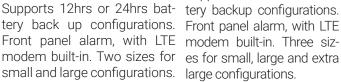
F42-10E-100

F42-10R-100

Emergency Power Off (EPO):

Shuts-off the radio system in case risk of explosion or interference with the network.







Remote Annunciator (RA):

Supports 12hrs or 24hrs bat-Front panel alarm, with LTE es for small, large and extra











QUATRA RED Coverage Unit & Network Unit

Nextivity's Cel-Fi QUATRA RED is designed to provide consistent coverage in the most challenging building structures and to guarantee full compliance with the most current fire codes. Cel-Fi QUATRA RED inherits the technology and expertise from our awarded cellular products and brings them to the public safety arena to solve some of the most significant issues in public safety deployments. PoE based architecture and Cel-Fi patented algorithms for automatic setting of uplink and downlink gain, reduces time and cost of installation significantly, making Cel-Fi QUATRA RED the most compelling public safety solution in the market.

NU & CU

CLASS A MODEL NUMBERS: NU: F42-67ENU CU: F41-8XCU CLASS B MODEL NUMBERS:

NU: F42-67ENUB CU: F41-8XCUB



Network Unit (NU)

Key Features

- Class A device with 56 channel pairs
- Automatic setting of UL and DL gain during the commissioning phase
- A complete end-to-end public safety ERRCS solution, for 700 & 800 MHz LMR, and FirstNet
- Full Compliance with IFC 510, NFPA 1221, and UL 2524
- NEMA 4 Rated
- Built-In Remote Monitoring









System Features Antenna pointing algorithm to optimize FirstNet donor signal

Near real-time uplink/downlink automatic gain control (AGC)

PoE architecture allows 325 ft (100 m) distance range between the NU and the CUs

Up to six (6) CUs can be attached to a single NU

Remote monitoring through Cel-Fi WAVE PRO app and Wave Portal

Real-time, slot-to-slot gain control

Public Safety Network & Network **Protection Features**

Support for all FirstNet LTE bands (2, 4, 12, 14)

Support for 700 MHz and 800 MHz (P25, Analog)

Up to 56 channel pairs can be distributed across 700/800 MHz bands

NFPA 1221, IFC 210, NEMA 4, UL 2524 Certified

Automatic UL and DL gain setting for Public Safety Channels

Uplink Muting Mode automatically shuts down uplink transmissions when no active user equipment is detected

Independent donor antenna ports for FirstNet and LMR

Benefits One solution provides a complete code-compliant ERRCS system

Power Over Ethernet (PoE) architecture makes overall installation simple

Modular architecture allows scaling the system from 1W to 6W

Certifications reduce time-to-market and downstream costs

Remote monitoring assures that the system is performing per design

Minimal noise in network through optimal gain and power settings ensure best overall radio performance

Assured best audio quality

Power

	CONSUMPTION (WATTS) @ 48 VDC					
BAND CONFIGURATION	1X CU	2X CU	3X CU	4X CU	5X CU	6X CU
FirstNet + 700/800 MHz LMR	102	161	220	279	338	397

Environmental

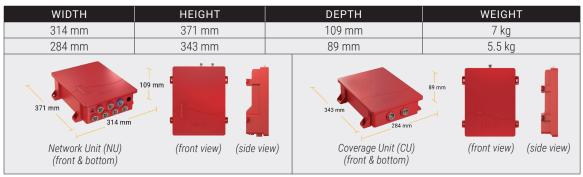
Operating Temperature	-20 to 50°C / -4 to 122°F
Product Ingress Protection (IP) Rating	NEMA 4
Relative Humidity	0% to 95%, noncondensing
Maximum Surface Temperature (any point)	44°C @ 30°C ambient / 111°F @ 86°F

Installation Mounting hardware included NU & CU can be wall mounted 1 NU supports 1 to 6 CUs iBwave VEX files available

Radio Performance

	LTE			LMR			
BAND	2	4	12	14	700	800	
Frequency Range, Downlink (MHz)	1930-1990	2110-2155	728-746	758-768	768-775	851-861	
Frequency Range, Uplink (MHz)	1850-1910	1710-1755	699-716	788-798	798-805	806-816	
Technology	LTE-20 MHz	LTE-20 MHz	LTE-10 MHz	LTE-10 MHz	P25/Analog	P25/Analog	
DL (Downlink) output Power (dBm)		24		4		30	
UL (Uplink) output Power (dBm)	23		21	23	2	16	
Minimum Input level (DL/UL) dBm	-100 / -90						
Maximum Input level (DL/UL) dBm	-20 / 0			-20 / -35	-20	/ -27	
System maximum gain (dB)	100						
Noise Figure at max gain (dB)	5						
Return loss (dB)	-8						
System Group Delay @ 12.5 kHz (usec)	35						

Network & Coverage Unit Physical Specifications



Connections (NU) 2x Donor antenna ports — Type-N female connectors

6x CU RJ45 Proprietary Gigabit link, 100 m / 325 ft range from NU to CU

1x RJ45 LAN management output port (10/100 Fast Ethernet)

1x SFP+ Optical port, 5 Gbps, up to 2000 m / 6500 ft range from NU1 to NU2

Connections (CU) 1x Server antenna port – Type-N female connectors

2x RJ45 Proprietary Gigabit link, 100 m / 300 ft range from NU to CU

Compliance FCC Part 15, 22, 24, 27, 20, 90 UL 2524 IFC 510

Software Updates

System Management Cel-Fi WAVE PRO mobile app

Antenna aiming (Cellular only)

Cel-FI WAVE Portal:

Commissioning

- Status (List and Map) Diagnostics
 - Settings
- · Alarms & Notifications

NFPA 1221

NEMA 4

Patents & Design

Cel-Fi QUATRA products are covered by multiple Nextivity, Inc., patents and pending patents.

Designed by Nextivity, Inc. in San Diego, California, USA.

Ordering Information

MODEL NUMBERS	PRODUCT DESCRIPTION	
F42-67ENU	Cel-Fi QUATRA RED NU, FirstNet + 700/800 MHz LMR	
F41-8XCU	Cel-Fi QUATRA RED CU, FirstNet + 700/800 MHz LMR	

Copyright © 2020 by Nextivity, Inc, U.S. All rights reserved. The Nextivity and Cel-Fi logos are registered trademarks of Nextivity Inc. All other trademarks or registered trademarks listed belong to their respective owners. Designed by Nextivity in California. data_quatra-red_all_20-0820

Reporting



CEL-FI QUATRA RED Monitor & Battery Backup Unit ERRCS Solution

The Monitor and Battery Backup Unit is the central point of the Cel-Fi QUATRA RED system. It provides constant direct current, alarming, monitoring and battery charging capabilities. Integrates a wireless LTE modem and a wired Ethernet port for remote access to all the components via the Cel-Fi WAVE portal or the WAVE PRO app. Is NEMA 4 rated and UL2524 compliant. Two versions available to optimize power requirements and installation cost.

MBBU

MODEL NUMBER: F42-10S-100 F42-10L-100 F42-10X-100

Monitor & Battery Backup Unit (MBBU)

Key Features

- Provides direct constant current to all the active components in the system including the Remote Annunciator Panel (RA) and the **Emergency Power-off Switch (EPO) via PoE**
- Supports automatic supervisor signals for malfunction of the ERRCS
- LTE modem built-in and integrated LAN Port for remote monitoring of the entire system
- UL 2524 and FCC part 15 compliant
- NEMA-4 enclosure

Use Cel-Fi WAVE PRO mobile app for seamless integration and configuration of the Cel-Fi **QUATRA RED** product line. App Store

Physical Specifications

MONITOR & BACKUP UNITS	SMALL	LARGE	EXTRA LARGE
Part Number	F42-10S-100	F42-10L-100	F42-10X-100
Enclosure Size (mm)	230 × 710 × 355	178 × 690 × 200	270 x 522 x 245
Weight without batteries	25 kg	30 kg	40 kg

Input voltage	110 VAC
Output voltage	54 VDC

Environmental

Operating Tem	perature	0°C - 50°C	
Operating Hum	idity	95%	

Connections

LAN Port	RJ45
Port Capability	10 Mbps
PoE Port Power	10W
Antenna Port	SMA
7 111011110 1 011	







Supported Alarms

- Normal AC power
- Battery Charger Fail
- Donor Antenna Disconnection
- System Component Malfunction Loss of Normal AC power
- Low Battery Capacity @ 30% of Capacity
- Active RF Emitting Device Malfunction
- Donor Antenna Malfunction

Battery Backup Capacity

	#CU	LMR Single Band	LMR Dual Band	LMR + LTE
	1	40Ah	40Ah	40Ah
	2	40Ah	45Ah	45Ah
	3	45Ah	50Ah	65Ah
	4	65Ah	65Ah	80Ah
	5	65Ah	80Ah	100Ah
_	6	80Ah	90Ah	100Ah
			12 hre Rackun	

LMR Single Band	LMR Dual Band	LMR + LTE			
50Ah	45Ah	65Ah			
65Ah	80Ah	100Ah			
90Ah	100Ah	110Ah			
110Ah	120Ah	150Ah			
150Ah	150Ah	200Ah			
200Ah	200Ah	250Ah			
	24 hrs Backup				



CEL-FI QUATRA RED Remote Annunciator Panel

MODEL NUMBER: F42-10R-100

The Cel-Fi QUATRA RED Remote Annunciator Panel provides automatic supervisory signals for malfunctions of the ERRCS solution. Rated NEMA 4, it complies with Chapter 10 of NFPA 72 and section 9.6.13 of NFPA 1221. The PoE architecture allows for a quick installation and alarm configuration. The unit includes a FORM-C cable compatible with any fire alarm control panel (open or short circuits)



Remote Annunciator Panel (RA)

Key Features

- Supports automatic supervisory signals for malfunctions of the ERRCS
- Complies with NFPA 72 and NFPA 1221
- Provides real-time system status
- NEMA-4 enclosure
- Small form factor


Use Cel-Fi WAVE PRO mobile app for seamless integration and configuration of the Cel-Fi QUATRA RED product line.

App Store



Intuitive interconnection with the fire alarm control panel Doesn't requires additional batteries to operate

Network Unit Physical Specifications



Certifications

Supported Alarms

- · Normal AC power
- Battery Charger Fail
- Donor antenna disconnection
- System component malfunction
- Loss of normal AC power
- · Low Battery Capacity @ 30% of capacity
- Active RF emitting device malfunction
- Donor antenna malfunction

Copyright @ 2020 by Nextivity, Inc, U.S. All rights reserved. The Nextivity and Cel-Fi logos are registered trademarks of Nextivity Inc. All other trademarks or registered trademarks listed belong to their respective owners. Designed by Nextivity in California. data_quatra-red_all_20-0820

CEL-FI QUATRA RED Emergency Power-Off Switch

Cel-Fi's QUATRA RED Emergency Power Off Switch (EPO) can instantaneously shut down the ERRCS solution from a single point to eliminate the risk of combustion caused by electricity or static. Designed to prevent inadvertent operation and can be installed in any location designated by the authority having jurisdiction.



MODEL NUMBER:

F42-10E-100

Emergency Power-Off Switch (EPO)

Key Features


- Aesthetically pleasing design
- Easy to install using CAT5e cable
- Intuitive Operation

Use Cel-Fi WAVE PRO mobile app for seamless integration and configuration of the Cel-Fi QUATRA RED product line.

App Store



Network Unit Physical Specifications



Connections

Switch Type	NC
Output Connector Type	RJ45

Copyright @ 2020 by Nextivity, Inc, U.S. All rights reserved. The Nextivity and Cel-Fi logos are registered trademarks of Nextivity Inc. All other trademarks or registered trademarks listed belong to their respective owners. Designed by Nextivity in California. data_quatra-red_all_20-0820

